

## **KASE NEWS**

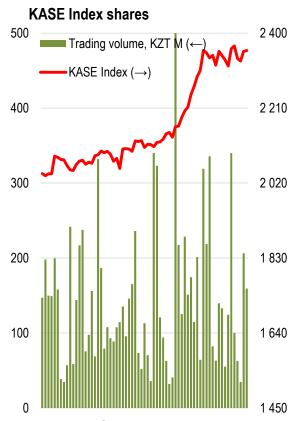
- ▲ KASE has <u>changed</u> duration of the Base period for market valuation of non-indexed GS.
- ▲ Shares of KazMunayGaz EP were <u>removed</u> from the KASE representative list as of February 01.
- ▲ KASE has changed parameters of shares included in the updated KASE Index representative list as of February 01.
- ▲ KASE has <u>published</u> member activity rankings for January 2018 on its website.

## **ISSUER NEWS AND ANNOUNCEMENTS**

- ▲ Ordinary shares of Investment house Fincraft were <u>included</u> in KASE official list alternative market's "shares" sector as of January 29.
- ▲ Ordinary shares of Joint Resources were <u>included</u> in KASE official list alternative market's "shares" sector as of January 30.
- ▲ Preferred shares of ASYL-INVEST were <u>excluded</u> from the the KASE official list due to their exchange for common shares (ASYL) as of January 31, 2018.
- ▲ NMH KazAgro announces results of financing agribusiness industry of Aktobe Region for 2017.
- ▲ Halyk Kazakhinstrakh subsidiary insurance company of Halyk Bank of Kazakhstan <u>announced</u> payout of dividends on ordinary shares (KZIS).
- ▲ KazMunaiGas EP <u>provided</u> electronic version of the report on estimates of reserves, contingent and prospective resources at the company's deposits as at December 31, 2017.
- ▲ Bank of Astana <u>announced</u> changes in its Board of Directors.
- ▲ Kcell <u>reported</u> receiving notice from Sonera Holding B.V. on the unilateral termination of the memorandum of understanding.
- ▲ BAST has <u>published</u> its January-December 2017 financial statements.
- ▲ Zhaikmunai reported the 2017 operating results.
- ▲ NOSTRUM OIL & GAS PLC (United Kingdom) provided updated operating results for 2017.
- ▲ Bank RBK has reported ratings assigned to the bank by Standard & Poor's.

A five-week period of growth of KASE Index was interrupted; last week, the Kazakhstan blue-chip Index closed at a 0.19-per-cent decline to 2 355.89 points.

On Thursday, two share names representing the banking sector - shares of the Bank of Astana and Bank CenterCredit - were added to the KASE Index basket. KazMunayGas EP securities were excluded from the KASE Index due to their buyback to be held on KASE from 02 to 19 February.



Retail	l in			s & inve				den			esid	ents	%
100	_	V			•	<b>c</b> , /c		_		•			, , ,
80		4		٠,٨	Λ	Λ	N	11	. 1	M	٨.		
60			W	M,		$\mathbf{H}$		<b>IV</b>	M	4	H	h	
40					V	Y			·				
20													
0	᠕	_	_	_	_~		~		_			_	
	26.10.17	03.11.17	13.11.17	21.11.17	29.11.17	08.12.17	20.12.17	28.12.17	09.01.18	17.01.18	25.01.18	02.02.18	

02.02.2018		Trends					
KASE Index	2 355,9	-0,2	8,8				
First class of liquidity	Price, KZT	<b>∆</b> 7d	Δ1m				
CenterCredit Bank	299,8	36,7	52,2				
QAZKOM (pref.)	121,0	15,2	54,1				
QAZKOM	93,0	14,7	-8,3				
Sberbank (Russia)	1 485,9	4,0	11,5				
KazTransOil	1 485,0	3,5	10,9				
KazMunayGas EP	27 000,0	3,0	5,8				
Bank of Astana	1 237,0	2,2	-2,2				
Bank of America	10 508,0	1,4	5,1				
KAZ Minerals	3 994,9	0,9	3,0				
Bank VTB (Russia)	0,3	0,0	3,6				
Kcell	1 660,0	-0,6	-4,1				
BAST	56 212,0	-0,8	-1,5				
Aktobe Metalware Plant	11 815,4	-1,0	-0,1				
KEGOC	1 400,0	-1,4	1,4				
Halyk Bank	105,0	-1,5	24,0				
Gazprom (Russia)	820,2	-2,4	8,6				
Aeroflot (Russia)	815,0	-3,0	-1,3				
Kazakhtelecom (pref.)	9 950,0	-3,4	17,1				
KazMunayGas EP (pref.)	13 100,0	-4,4	4,0				
Kazakhtelecom	23 702,0	-7,4	15,3				
Note: Index stocks are highlighted in green							

Shares of Bank CenterCredit showed the most growth reaching KZT299.80 or 36.71%. According to the securities market professionals interviewed by KASE, there were no fundamental reasons for this significant increase.

Firm growth in the price of KazTransOil shares is observed. This week, the price of the company's shares has increased by 3.48%. These shares' rally started in the beginning of the year, while the adjustment lasted for 8 trading sessions and the growth has resumed this week. The stocks have updated historical maximum and closed at KZT1,485.00.

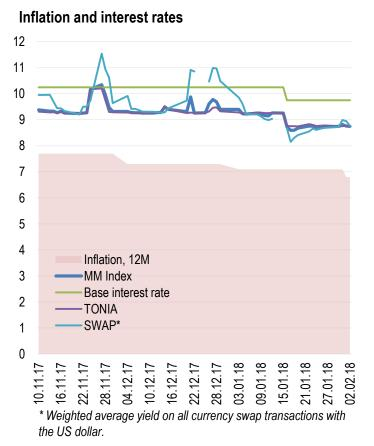
The greatest faller was Kazakhtelecom, whose shares have fallen by 7.41% to KZT23,702 per share. The reduction of prices of shares of the telecommunication company has totally outweighed the growth observed since January 26 amid reports about Kazakhtelecom's application to the antimonopoly committee of Kazakhstan on purchasing a 75-per-cent stake in Kcell.

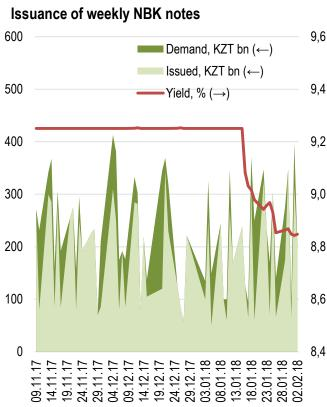
Kazakhstan's Ministry of Finance <u>held</u> an offering, the first this year, having placed bonds for the period of 4.1 years at 8.55% APR for the amount of KZT5.4 bn.



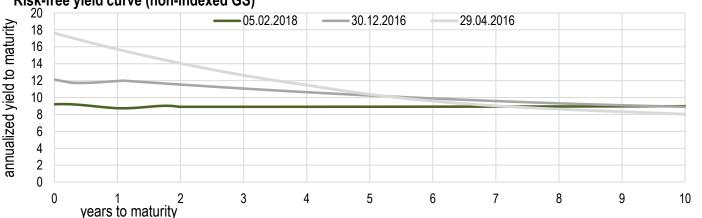
The yield of money market has slightly declined this week. The yield on one-day swaps has not changed and remained at 8.72 per cent per annum. The yield of one-day repo transactions with government securities has decreased by 1 b.p. to 8.76% per annum over the week.

The National Bank has placed six issues of notes with the total volume of KZT1,317.1 bn over the week. The yield on five issues of seven-day notes with the total offering volume of KZT1,102.8 bn. was within the corridor of 8.84-8.87 per cent. The yield on the 28-day notes was 9.07 per cent per annum. The total demand for the notes exceeded the supply by 20 per cent and reached KZT 1,539.4 bn.





## Risk-free yield curve (non-indexed GS)





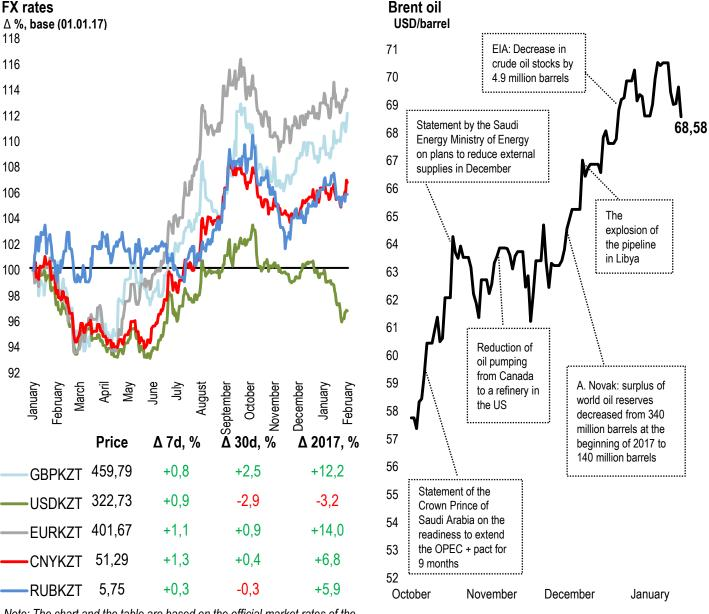
The dollar exchange rate increased by 0.3 per cent or by KZT0.96 to KZT321.62 over the week. The trading volume fell by almost half and reached USD542.8 mln over the week.

A six-week period of decline in the exchange rate of the USD/KZT currency pair has been interrupted. However, the recovery of the U.S. currency took place amid some activities as evidenced by the trading volumes. Strengthening of tenge in the near future will be supported by forthcoming tax period. It should be noted that last year, maximum revaluation dynamics was observed during the period from February 15 to February 24.

The exchange rate of the Russian ruble has increased by KZT0.0056 to KZT5.7406 at the trading volume of RUR208.2 mln.

The euro strengthened by KZT6.85 to KZT402.35 at the trading volume of EUR900 th.

The yuan exchange rate increased by KZT0.60 to KZT51.1557. Its trading volume reached CHY2.7 mln.



Note: The chart and the table are based on the official market rates of the NBK. NBK rates may differ from KASE rates.

Global indices						Commoditie	02.02.2018				
Name	Value –	Trend %		Futures	Name	Price		Trend %			
				<u> </u>					/d 1m		
	•	•		•		Oii		,	•	1,1	
	•					Natural das		•	•	6,2 -5,4	
	•	•				•	;	•	•	-3, <del>4</del> -2,1	
	•					• •		•	•	19,9	
SS CSI 300	4 271,23	-2,5	3,9	26,1	-3,1	Gold		,	-1,2	1,5	
Euro Stoxx 50	3 523,28	-3,4	0,4	8,3	-3,2	Silver		16,71	-4,2	-3,2	
FTSEuroFirst	4 286,00	-3,3	-0,6	6,0	-3,3	Wheat	4	446,75	1,3	2,5	
FTSE 100	7 443,43	-2,9	-3,0	4,2	-3,0						
KASE	2 355,89	-0,2	8,8	52,0							
Economic calendar						Currency	Forecast	Previous		ıs	
5.02 ISM Non-Manufacturing PMI (Jan)						USD	56.5	56.0			
ECB President Dr	EUR										
06.02 JOLTs Job Openings (Dec)							5.950M		5,879M		
07.02 Crude Oil Inventories									6.776M		
08.02 ECB Economic Bulletin											
08.02 Exports (YoY) (Jan)							9.5%		10.9%		
09.02 Interest Rate Decision (Feb)							7.50%			)	
Note: The calendar contains the economic events of the upcoming week, deemed by KASI							SE as most significant			B – billions M – millions K – thousands	
Kazakhstan statistics						Value	As of	Begii	Beginning 2017		
Annual inflation						6,8 %	01.02.18	_	8,5 %		
Gross international reserves of NBK, USD bn							01.01.18		29 530		
Reserve money, KZT bn							01.01.18		5 162,2		
Money supply, KZT bn							01.01.18		19 912,6		
Kazakhstan credit ratings						Rating	Date		Previous		
&P Global						BBB- stable	16.01.18	BBB	- stable	)	
Moody's							26.07.17	Baa3 negative			
	Name  S&P 500 Dow Jones RTS MICEX Hang Seng SS CSI 300 Euro Stoxx 50 FTSEuroFirst FTSE 100 KASE  nomic calendar  ISM Non-Manufac ECB President Dr JOLTs Job Openic Crude Oil Invento ECB Economic B Exports (YoY) (Ja Interest Rate Dec The calendar contains the khstan statistics al inflation s international reserve rve money, KZT bn ey supply, KZT bn khstan credit rating	Name Value—  S&P 500 2 762,13 Dow Jones 25 520,96 RTS 1 272,76 MICEX 2 281,84 Hang Seng 32 601,78 SS CSI 300 4 271,23 Euro Stoxx 50 3 523,28 FTSEuroFirst 4 286,00 FTSE 100 7 443,43 KASE 2 355,89  nomic calendar  ISM Non-Manufacturing PMI (JECB President Draghi Speaks JOLTs Job Openings (Dec) Crude Oil Inventories ECB Economic Bulletin Exports (YoY) (Jan) Interest Rate Decision (Feb)  The calendar contains the economic event khstan statistics al inflation s international reserves of NBK, Userve money, KZT bn ey supply, KZT bn  khstan credit ratings  &P Global	Name  Value  7d  S&P 500  2 762,13  -3,9  Dow Jones  25 520,96  4,1  RTS  1 272,76  -1,1  MICEX  2 281,84  -0,6  Hang Seng  32 601,78  -1,7  SS CSI 300  4 271,23  -2,5  Euro Stoxx 50  3 523,28  -3,4  FTSE 100  7 443,43  -2,9  KASE  2 355,89  -0,2  nomic calendar  ISM Non-Manufacturing PMI (Jan)  ECB President Draghi Speaks  JOLTs Job Openings (Dec)  Crude Oil Inventories  ECB Economic Bulletin  Exports (YoY) (Jan)  Interest Rate Decision (Feb)  The calendar contains the economic events of the	Name	Name	Name   Value   Trend %   Futures	Name	Name	Name	Name	

BBB stable

**Fitch**Ratings

BBB stable

20.10.17

## **CONTACT INFORMATION**











**Address:** Republic of Kazakhstan, 050040, Almaty, Baizakov St., 280, Business Center "Almaty Towers"

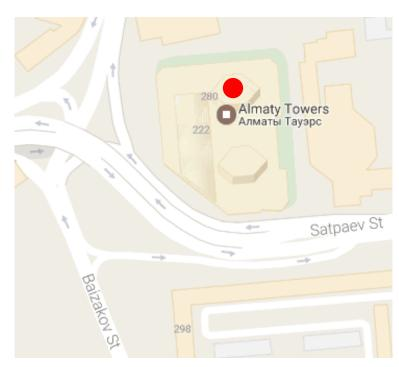
**Tel.:** 8 (727) 237 53 00



Corporate website



Contact us



The information contained therein was gathered by the employees of Kazakhstan Stock Exchange JSC (KASE). KASE does not guarantee the completeness and accuracy of the information contained in this report, as well as its reliability. Neither KASE, nor any of the employees are liable for any direct or indirect loss (damage) arising from the use of this report or information / analysis presented therein. KASE does not assume any responsibility to update this report on a regular basis or notify of all changes that have occurred.

KASE draws investors' attention to the following factors:

- return on investment in financial instruments depends on a variety of market and non-market factors. In particular, the actual income of an
  investor may change depending on the fluctuations in interest rates, changes in taxation, FX movements, changes in quotations of securities,
  market indexes, changes in production and financial performance of companies, and other factors;
- 2. previous results do not necessarily affect the future results with the future estimations based on the assumptions that may not materialize. The value of any investment or income may go down and up, as a result the investors might not receive the entire invested amount back. For the investments in non-universally recognized markets, the investors may experience various difficulties, including selling them or obtaining the reliable information about their value or the risks involved;
- 3. report does not take into account the individual financial characteristics and aims of those receiving it.

KASE recommends that the investors independently evaluate the feasibility of certain investments and strategies and encourages the investors to use the services of financial consultants.

KASE reserves all rights for the report. This analytical material can be copied and/or distributed in full or in part upon written permission of KASE