KSE WEEKLY 08 – 12 April, 2019

KASE NEWS

- As of April 15, 2019 a new version of the trading system NEXT is <u>put</u> into effect.
- ▲ As announced earlier, from April 1 to 30, 2019 the training competition "Exchange simulator" is conducted by Kazakhstan Stock Exchange (KASE). In the first week of the competition (from April 1 to 5) the trading amount reached KZT270.7 mln. The average daily amount of transactions in the mentioned period exceeded KZT54.1 mln.

ISSUER NEWS AND ANNOUNCEMENTS

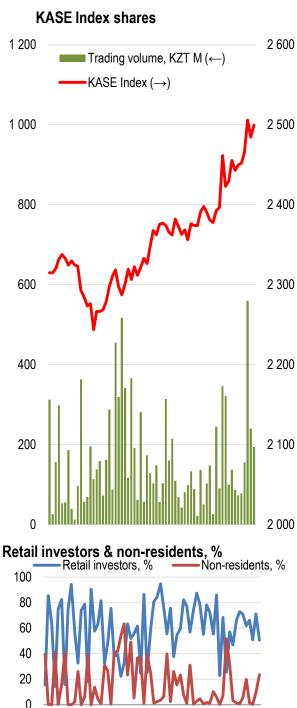
- ▲ Kazakhstan's Ministry of Finance <u>raised</u> KZT26.6 bn on KASE on April 8, by selling its 13-year bonds at 8.62 % APR. Their current maturity is 12.1 years.
- Samruk-Energy repurchased 16,872,498 own bonds (SNRGb2) in the amount of KZT17.9 bn on KASE on April 10.
- ▲ "Baspana" Mortgage organization <u>raised</u> KZT9.9. bn on KASE on April 12, by selling bonds (BASPb3) at 9.5974 % APR.
- Akimdik of Kyzylorda region <u>raised</u> KZT1.0 bn on KASE on April 10, by placing two-year bonds (KOK024_048) at 0.35 % APR.
- ▲ National managing holding KazAgro says Fitch Ratings upgraded the company's ratings, outlook "Stable".
- ▲ Housing Construction Savings Bank of Kazakhstan says Fitch Ratings affirmed the bank's ratings, outlook "Stable".
- Development Bank of Kazakhstan says Fitch Ratings affirmed ratings of the bank and its bonds, outlook "Stable".
- ▲ The Board of Directors of Kaspi.kz <u>approved</u> issuing of GDRs, with ordinary shares (KSPI) as underlying asset.
- ▲ ULMUS BESSHOKY <u>reports</u> the volume of mineral resources of the Besshoky area.
- ▲ KazTransCom intends to pay out dividends on its preferred shares (KZTCp) for 2018 at KZT492.09 per share.
- ▲ Freedom Finance <u>announces</u> receipt of a license for banking transactions in foreign currency.
- ▲ The mobile application Sberbank Online was <u>named</u> the best according to the Mobile Banking Rank 2019 Kazakhstan.

EQUITIES MARKET

FX MARKET

GLOBAL MARKETS

KASE Index finishes the week in the black, staying at a longer-than-ten months maximum. The index grew by two percent to 2,499.55 points over the week.



e	12.04.2019	Trends (%)		
s	KASE Index	2 499,55	2,0	5,3
5	First class of liquidity	Price	∆ 7d	Δ 1m
-	Sberbank (Russia)	1 380,0	8,3	15,6
	KAZ Minerals	3 594,9	6,6	15,2
	Kazakhtelecom (pref.)	13 184,0	3,8	13,7
	KEGOC	1 672,4	3,6	5,8
	CenterCredit Bank	236,4	2,3	-0,5
)0	Kcell	1 970,0	2,1	4,2
	Gazprom (Russia)	932,0	1,9	5,1
	Bank of America	10 779,9	1,1	0,7
	Aeroflot (Russia)	580,3	1,1	-1,6
)0	NAC Kazatomprom JSC	5 399,0	1,0	1,0
	Halyk Bank	112,4	0,7	0,7
	KazTransOil	1 390,0	-0,2	-0,7
	Kazakhtelecom	29 800,0	-0,9	9,0
0	NOSTRUM OIL & GAS PLC	475,0	-4,0	-7,8

Note: Index stocks are highlighted in green

Five stocks out of seven from the index universe were in the green zone, with prices of four stocks increasing by more than 1%.

KAZ Minerals stocks again grew the most: by 6.6 % to KZT3,594.90. The price of the production company's stocks grows amid gradually improving forecasts of the analysts. Thus, according to Bloomberg, Daniel Major, an analyst from UBS, renewed the target price from 700 to 900 pence with a "buy" recommendation. In the analyst's view, KAZ Minerals has a high growth potential, taking into account the stable copper prices. Risks associated with a sale of Bayim copper project are already included in the target price. Thus, prices of the company's stocks are near the level - "before the release of a news item on development of Bayim project".

Stocks of Kazakhtelecom and KazTransOil decreased by less than 1 %.



2.04.19

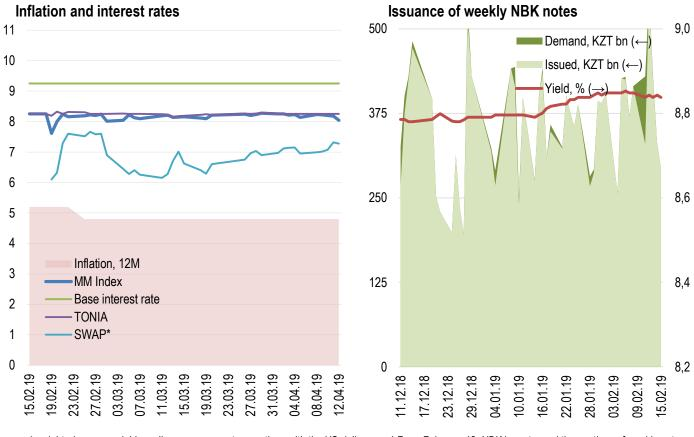
08 – 12 April, 2019

14.01.19 21.01.19 28.01.19

04.01.19

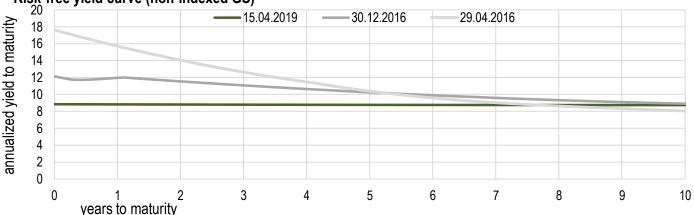
04.02.19 11.02.19 18.02.19 25.02.19 04.03.19 12.03.19 19.03.19 29.03.19 05.04.19 The yield on one-day currency swaps grew by 101 b.p. to 7.12 % APR over the week. The yield of one-day repo transactions in government securities remained at 8.25 % APR.

The National Bank placed two short-term not issuances in the amount of KZT688.1 bn. 28-day notes were placed at 8.80 % APR. The yield of three-month notes reached 8.82 % APR. The total demand for notes by 8 % exceeded the supply.



* weighted average yield on all currency swap transactions with the US dollar.

* From February 18, NBK has stopped the auctions of weekly notes



Risk-free yield curve (non-indexed GS)

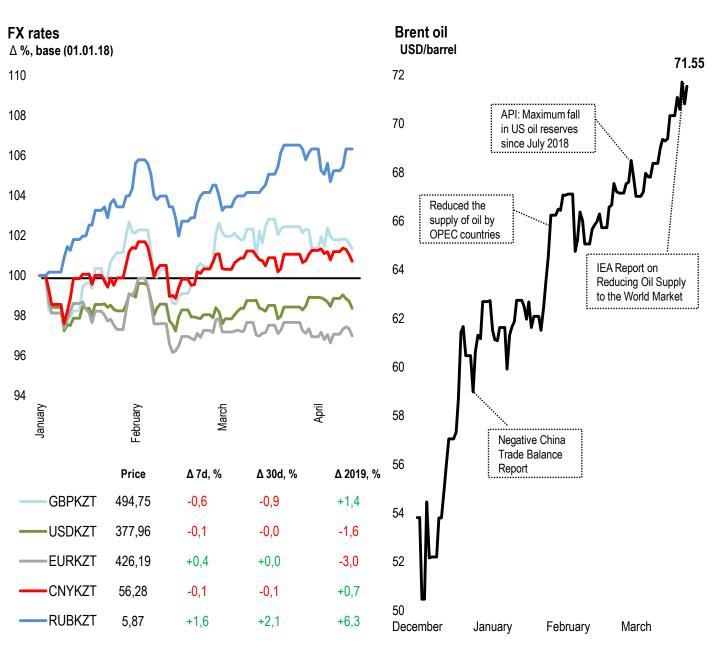


The weighted average dollar exchange rate went down by 25 tiyn to KZT379.59 with the trading amount of USD479.9 mln.

The tenge moderately reacts on the improvement of the global macroeconomic conditions. Thus, oil prices exceeded USD71 per barrel, staying at maximums since November of last year. Positive news came from the International Energy Agency according to which OPEC-countries fulfilled their obligations under the treaty on cutting the production by 153%. The pair dollar / ruble went down by one ruble to 64.35 rubles per dollar over the week.

The ruble exchange rate increased by KZT0.0747 to KZT5.8906 with a trading volume of RUB192.0 mln.

The yuan with T+0 settlements rose by KZT0.1250 to KZT56.4400.



Note: The chart and the table are based on the official market rates of the NBK. NBK rates may differ from KASE rates.



FX MARKET

GLOBAL MARKET

Globa	al indices			_		Commodities market		12.04.2019		
Name		Value	Trend %		Futures	Name	Price	Trend %		
		Value –	7d	1m	1y	7d	INDITIE	FIICE	7d	1m
	S&P 500	2 907,41	0,5	3,4	9,1	0,6	Oil	71,55	1,7	5,9
	Dow Jones	26 412,30	0,0	2,8	7,9	0,1		63,89	1,3	9,7
	RTS	1 253,44	2,3	5,4	11,4	2,1	Natural gas	2,66	-0,2	-5,7
	MICEX	2 285,53	0,0	0,0	0,0	2,1	Copper	294,60	1,8	0,4
	Hang Seng	29 909,76	-0,1	3,8	-3,0	-0,2	Iron	699,00	12,2	13,7
	SS CSI 300	3 988,62	-1,8	7,1	2,3	-2,0	Gold	1 290,43	-0,1	-1,4
	Euro Stoxx 50	3 447,83	0,0	3,7	0,1	0,0	Silver	14,96	-0,8	-2,7
••	FTSEuroFirst	4 187,00	-0,3	2,0	1,0	-0,1	Wheat	464,50	-0,7	5,5
	FTSE 100	7 437,06	-0,1	3,9	2,5	-0,3				
	KASE	2 499,55	2,0	5,3	3,8					

Econom	ic calendar	Currency	Forecast	Previous
17.04	GDP (YoY) (Q1)	CNY	6.3%	6.4%
17.04	Industrial Production (YoY) (Mar)	CNY	5.6%	5.3%
17.04	CPI (YoY) (Mar)	EUR	1.4%	1.4%
17.04	Crude Oil Inventories	USD	2.294M	7.029M
18.04	Retail Sales (MoM) (Mar)	USD	0.9%	-0.2%
18.04	Central Bank reserves (USD)	RUB		489.1B
18.04	GDP Monthly (YoY)	RUB		1.5%

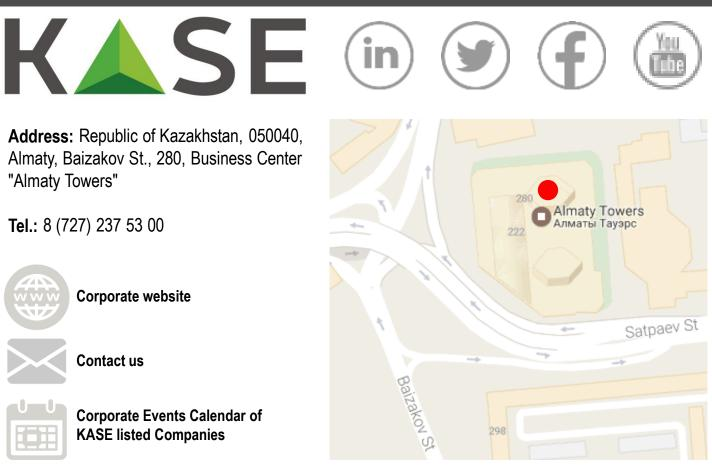
Note: the calendar contains the most significant economic events of the current week according to KASE analysts opinion

B – billions M – millions K – thousands

Kazakhstan statistics	Value	As of	Beginning 2018
Annual inflation	4,8 %	01.04.19	7,1 %
Gross international reserves of NBK, USD bn	27 033	01.04.19	30 745
Reserve money, KZT bn	6 248,4	01.04.19	5 538,7
Money supply, KZT bn	19 720,8	01.03.19	19 456,0
Kazakhstan credit ratings	Rating	Date	Previous
S&P Global	BBB- stable	08.03.19	BBB- stable
Moody's	Baa3 stable	26.07.17	Baa3 stable
Fitch Ratings	BBB stable	25.03.19	BBB stable



CONTACT INFORMATION



The information contained therein was gathered by the employees of Kazakhstan Stock Exchange JSC (KASE). KASE does not guarantee the completeness and accuracy of the information contained in this report, as well as its reliability. Neither KASE, nor any of the employees are liable for any direct or indirect loss (damage) arising from the use of this report or information / analysis presented therein. KASE does not assume any responsibility to update this report on a regular basis or notify of all changes that have occurred.

KASE draws investors' attention to the following factors:

- 1. return on investment in financial instruments depends on a variety of market and non-market factors. In particular, the actual income of an investor may change depending on the fluctuations in interest rates, changes in taxation, FX movements, changes in quotations of securities, market indexes, changes in production and financial performance of companies, and other factors;
- previous results do not necessarily affect the future results with the future estimations based on the assumptions that may not materialize. The value of any investment or income may go down and up, as a result the investors might not receive the entire invested amount back. For the investments in non-universally recognized markets, the investors may experience various difficulties, including selling them or obtaining the reliable information about their value or the risks involved;
- 3. report does not take into account the individual financial characteristics and aims of those receiving it.

KASE recommends that the investors independently evaluate the feasibility of certain investments and strategies and encourages the investors to use the services of financial consultants.

KASE reserves all rights for the report. This analytical material can be copied and/or distributed in full or in part upon written permission of KASE